

# A novel approach for DCNN in Deep Learning Based Smart Weather Forecasting

Uma Sharma Department of Computer Science Banasthali Vidyapith, Newai, India suma@banasthali.ac.in Dr Chilka Sharma School of Earth Sciences Banasthali Vidyapith, Newai, India schilka@banasthali.in

Article Info Volume 83 Page Number: 658 - 661 Publication Issue: July - August 2020 Abstract

Many economic business activities works under weather forecasting which mainly concentrates on the reliability and accuracy of the weather forecast. Here we introduce novel methods which are a data driven predictive model known to be deep convolutional neural networks (DCNN) architecture.

Article History Article Received: 06 June 2020 Revised: 29 June 2020 Accepted: 14 July 2020 Publication: 25 July 2020 deep convolutional neural networks (DCNN) architecture. DCNN mainly works to predict the wind speed and temperature of the weather data. Different versions of DCNN are introduced in our deep learning framework. The evaluation result proves that our method provides better accuracy when compared with the earlier methods.

Keywords: MATLAB, KDP, DM

#### I. INTRODUCTION

The climate estimate reports necessities few intelligent registering which can ready to peruse the nonlinear information and create a few guidelines and examples to consider from the detected Data to foresee the climate in the future.

Climate conjectures can be formed by the collection of vast information about the current climatic condition of the environment (especially the factors to be considered are humidity, temperature and wind speed) and utilizing comprehension of barometrical procedures (done by the meteorology) to decide how the air develops afterwards.

Traditional perceptions made at the outside of environmental weight, wind speed, temperature , humidity, wind direction, precipitation are routinely collected from prepared spectators, programmed climate stations or floats. Throughout the information gathering and digestion process, data taken out of the perceptions is utilized related to a numerical model's latest estimation for the time that perceptions were made to create the meteorological examination[1].

Climate anticipating has been one of the most experimentally testing issues considered to be far and wide in the only remaining century. This is expected primarily to two variables: first, it is used for some human works and besides, because of the benefit made by the different mechanical advances that are legitimately recognized with this valid research field, similar to the development of calculation and the improvement in estimation frameworks. To make an exact presumption all over the world, is one of the remarkable difficulties confronting meteorologist everywhere. Since previous instance, climate expectation has been one of the most interesting area. Researchers have attempted to conjecture meteorological qualities utilizing various techniques, a portion of these strategies being more precise than others.

To predict the weather from the raw data we have to make information relevant to the contribution of the numerical model. This produced information is clearly put away in the information distribution centre and can be straightforwardly utilized as a contribution to the specific scientifically prepared model which in the very long term provided perfect data to the stakeholders.

The process involved in changing the RAW information to the cleaned information is termed to be KDP. This is also known as the DM.

Here KDP is referred as the Knowledge Discovery Process.DM is referred as the Data Mining.[2] [3]

Climate determining is a very troublesome errand." Estimation of weather can be termed as utilization of science and innovation to foresee the states of the environment for a particular area and time. Climatic estimations are made by collecting quantitative information about the current environmental condition at a given area and utilizing meteorology to extend how the stratosphere will alteration[4][5]



#### II. BACKGROUND

ML in atmosphere envisioning is a continuous example in the composition. There are a couple of works which talk about this subject. They utilized an immediate backslide model, similarly as an assortment of a helpful straight backslide model. They showed that both the models were beaten by master atmosphere envisioning organizations for the desire for up to seven days. In any case, their model performs better in gauging later days or longer time scales. A cross breed model that used neural frameworks to show the material science behind the atmosphere evaluating was presented[6][7].

#### Here ML is alluded as the Machine learning.

SVM are utilized for the atmosphere estimate as a portrayal issue. Complete information examination and preprocessing in Anaconda's Python 3.6 condition. Utilizing libraries like Sklearn, Pandas, NumPy, Matplotlib.For preparing purposes, we utilized Python 3.6 condition gave by Google collaborator[8]. We utilized libraries like TensorFlow, Keras

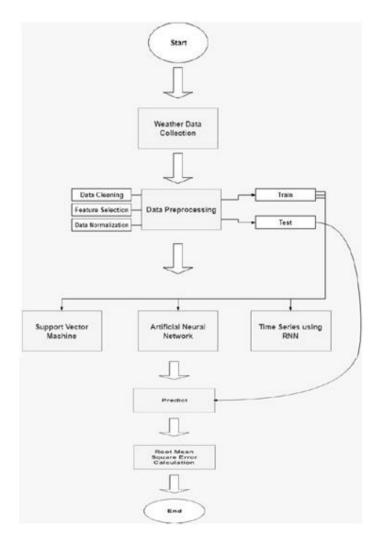


Figure 2 – System flowchart

#### **Random Forest**

This method is maybe the most mainstream order calculation, equipped for both grouping and relapse. It can precisely arrange enormous volumes of information.

The name "Arbitrary Forest" is gotten from the way that the calculation is a mix of choice trees. Each tree depends upon the estimation of an arbitrary vector inspected freely with a similar circulation for all trees in the "timberland." Each one is developed to the biggest degree conceivable.

Prescient investigation calculations attempt to accomplish the most minimal mistake conceivable by either utilizing "boosting" (a procedure which modifies the heaviness of a perception dependent on the last characterization) or "packing" (which makes subsets of information from preparing tests, picked arbitrarily with substitution). Irregular Forest uses stowing. On the off chance that you have a great deal of test information, rather than preparing with every one of them, you can take a subset and train on that, and take another subset and train on that (cover is permitted). The entirety of this should be possible in equal. Numerous examples are taken from your information to make a normal.[9][10]

RF has been utilized in a wide scope of fields lately. Consolidated RF and self-sorting out maps to foresee pediatric crack recuperating time effectively. A. S. Qureshi [11]applied RF to the condition observing and shortcoming finding of assembling and proposed an encompassing split location technique dependent on organized Y Radhika [12] utilized RF and developing example calculations to recognize the unpredictable exercises of older folks at home and the presentation arrived at a high level of exactness with the Fmeasure list. Quantified the quality soil parameters dependent on the multivariable relapse of RF, making it conceivable to build auick programmed up а and examination process.[13][14]

#### III. PROBLEM FORMULATION AND PROPOSED SOLUTION

Several upgraded version for deep learning frameworks are introduced in our proposed deep convolutional neural networks such as one-dimensional, two-dimensional and threedimensional deep convolutional neural networks. Here we are going to consider two experiments using the dataset received from the weather underground website and also collected the dataset from the Machine Leaning Repository (http://archive.ics.uci.edu/ml/datasets/SML2010).

Figure 2 show the block diagram of DCNN model.



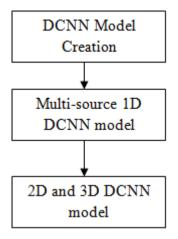
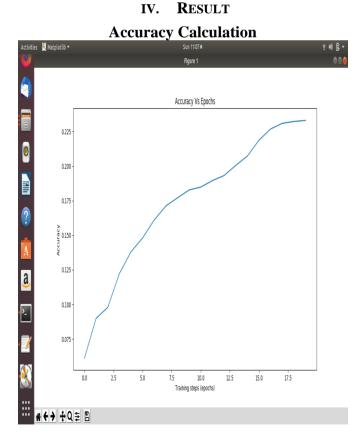


Figure 2 – DCNN model

At the initial stage, the major focus point is the concurrent temperature prediction of two main stations from the collected dataset. Secondly, we concentrates on the area of wind speed prediction at three weather stations from the collected dataset. By the results we can prove that this new learning method prediction performance is improved from earlier learning methodologies

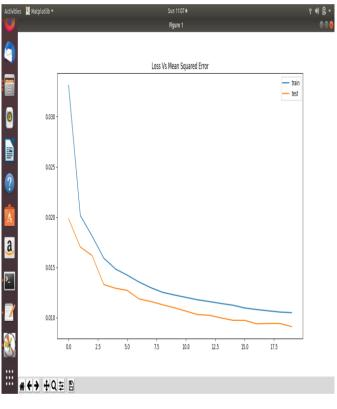


The graph is plotted between Accuracy and training steps. The Accuracy is taken in the Y-axis and the Training steps are calculated on X-axis. The graph is plotted for each increasing steps Epochs and the accuracy is calculated for each steps. The Accuracy of the model is increasing values at each incremental epoch.

The x-axis is Loss values at each training epochs steps and the y-axis is the Mean squared error values

The graph clearly plotted between the parameters between the Mean squared error and loss functions. The Mean squared error is calculated at each training steps to calculate the error between the actual values and the predicted values. The graph shows the decreasing curve of each training and testing values. The curve shows the decreasing values at each epoch steps in which Mean squared error is the calculated less error in the projected techniques.

## Loss Vs Mean Square Error Calculation



## V. CONCLUSION AND FUTURE WORK

The major emphasis of this paper is to improve the network from perturbation effects. We have worked to develop a model, which will provide an improved prediction with high accuracy and reliability. The proposed approach has Short period weather condition based prediction utilization, using deep learning models. The research proves that the weather forecasting method founded on deep learning can overcome the earlier drawbacks.

### References

- M. Holmstrom, D. Liu, and C. Vo, "Machine Learning Applied to Weather Forecasting," Meteorol. Appl., 2016.
- [2] V. M. Krasnopolsky and M. S. Fox-Rabinovitz, "Hybrid numerical climate and weather prediction models combining



deterministic and statistical learning model components," 87th AMS Annu. Meet., vol. 19, pp. 122–134, 2007.

- [3] J. Basak, "Weather Data Mining Using Independent Component Analysis," vol. 5, pp. 239–253, 2004.
- [4] C. Science and B. Cross, "A study of Rainfall over India Using Data Mining," pp. 1–4, 2015.
- [5] T. Nadu, "Cognitive Computing techniques based rainfall Prediction- A Study," pp. 142–144, 2017.
- [6] M. Dalto, J. Matu<sup>\*</sup>, and M. Va<sup>\*</sup>, "Deep neural networks for ultrashort-term wind forecasting," pp. 1657–1663, 2015.
- [7] R. C. Deo and C. Ravinesh, "SC," 2014.
- [8] V. Buadromo, A. Abraham, G. C. Onwubolu, and P. Buryan, "Self-organizing data mining for weather forecasting," Iadis'07, pp. 81–88, 2007.
- [9] M. Elhoseiny, S. Huang, and A. Elgammal, "WEATHER CLASSIFICATION WITH DEEP CONVOLUTIONAL NEURAL NETWORKS," pp. 3349–3353, 2015.
- [10] J. N. K. Liu, Y. Hu, Y. He, P. W. Chan, and L. Lai, "Deep Neural Network Modeling for Big Data Weather Forecasting," 2015.
- [11] A. S. Qureshi, A. Khan, A. Zameer, and A. Usman, "Wind power prediction using deep neural network based meta regression and transfer learning," Appl. Soft Comput. J., vol. 58, pp. 742–755, 2017.
- [12] Y. Radhika and M. Shashi, "Atmospheric Temperature Prediction using Support Vector Machines," Int. J. Comput. Theory Eng., vol. 1, no. 1, pp. 55–58, 2009.
- [13] R. Kumar and R. Khatri, "A Weather Forecasting Model using the Data Mining Technique," Int. J. Comput. Appl., vol. 139, no. 14, pp. 4–12, 2016.
- [14] F. Montori, L. Bedogni, and L. Bononi, "A Collaborative Internet of Things Architecture for Smart Cities and Environmental Monitoring," IEEE Internet Things J., vol. 5, no. 2, pp. 592–605, 2018..